ADVANTEST®

FY2019 (Period Ended March 31st, 2020) Financial Briefing

April 24th, 2020 Advantest Corporation

All Rights Reserved - ADVANTEST CORPORATION

NOTE

Accounting Standards

- Our results and outlook, described in this presentation, have been prepared in accordance with IFRS.

Cautionary Statement with Respect to Forward-Looking Statements

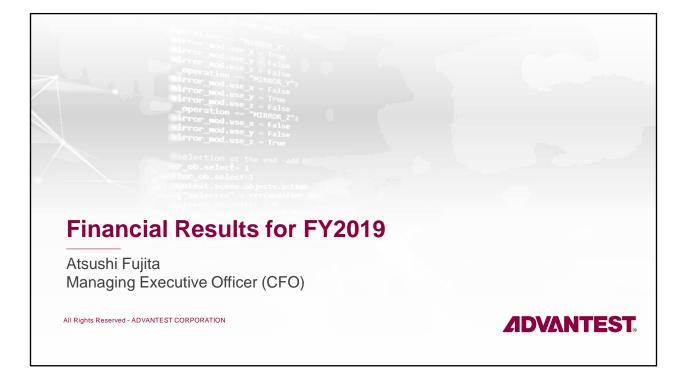
- This presentation contains "forward-looking statements" that are based on Advantest's current expectations, estimates and projections. These statements include, among other things, the discussion of Advantest's business strategy, outlook and expectations as to market and business developments, production and capacity plans. Generally, these forward-looking statements can be identified by the use of forward-looking terminology such as "anticipate," "believe," "estimate," "expect," "intend," "project," "should" and similar expressions. Forward-looking statements are subject to known and unknown risks, uncertainties and other factors that may cause Advantest's actual results, levels of activity, performance or achievements to be materially different from those expressed or implied by such forward-looking statements.

Use of These Materials

- The information contained in this presentation is protected under intellectual property laws, such as copyright law, patent law, trademark law and design law, and other laws and statutes of each country and various treaties. Any use (modification, copying, diversion, etc.) of this information that goes beyond that which is clearly authorized by law and statutes, and is not approved in writing by our company in advance, is forbidden.

2 **ADVANTEST**

All Rights Reserved - ADVANTEST CORPORATION



FY19 Results Highlights

- Strong demand for high-end SoC testers continued in response to growing demand for higherperformance semiconductors and enhanced reliability assurance. Memory also recovered from 2H
- Advantest's system-level test business, classified as a new business, saw steady order growth
- Despite prolonged inventory adjustments in some semiconductor sectors, Advantest achieved record-high orders for the second year in a row
- Business activities have been restricted since the end of the fiscal year due to the spread of COVID-19, but internal and external efforts enabled Advantest to exceed our most recent sales estimates
- For a second consecutive year, Advantest achieved the numerical targets of the mid-term management plan that started in FY18

4 **ADVANTEST.**

All Rights Reserved - ADVANTEST CORPORATION

• FY2019 Results

- FY19 performance highlights.
- Strong tester demand for high-end SoCs such as 5G devices continued in response to growing demand for higher-performance semiconductors and enhanced reliability assurance.
- Memory tester demand also recovered from 2H.
- Advantest's system-level test business, classified as a new business, saw steady order growth.
- Despite prolonged inventory adjustments in the memory and automotive-related sectors since CY2018 2H, Advantest achieved record-high orders for the second year in a row.
- Business activities have been restricted due to the spread of COVID-19, but internal and external efforts enabled Advantest to exceed the sales estimates announced in January.
- FY19 was the second year of our mid-term management plan, and we exceeded the targets set forth in the plan for a second consecutive year.

FY19 Summary	of	Results
--------------	----	---------

						(¥B)
		FY18		FY19		
		Results	Forecast as of Jan. 2020	Results	vs. FY (Δ)	′18 (%)
Orders		275.2	270.0	287.8	(<u></u>) +12.7	+4.6%
Sales		282.5	270.0	275.9	-6.6	-2.3%
Operating Incom	е	64.7	56.0	58.7	-6.0	-9.2%
Operating Margin		22.9%	20.7%	21.3%	-1.6pts	
Income Before T	ax	66.2	56.7	58.6	-7.6	-11.5%
Net Income		57.0	49.0	53.5	-3.5	-6.1%
Net Income Marg	in	20.2%	18.1%	19.4%	-0.8pts	
IFRS15 Backlog adjus	tment	-3.0				
Backlog increased due transfer and M&A	e to business	+2.4		+4.2		
Backlog		74.9	74.9	91.0	+16.1	+21.6%
Eveloper Dete	1 US\$	¥110	¥108	¥109	¥1 Appre	ciation
Exchange Rate	1 Euro	¥129	¥121	¥121	¥8 Appre	ciation
Dividend per sha	ire	¥92	¥75	¥82	-¥1	0
		[Payout ratio: 30%]		[Payout ratio: 30%]		

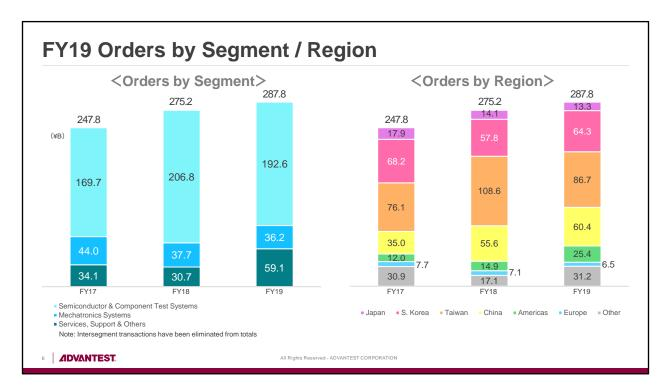
○ FY2019 Summary of Results

• (Orders	+4.6% YoY	¥287.8 billion
• 5	Sales	-2.3% YoY	¥275.9 billion
• (Operating Income	-9.2% YoY	¥58.7 billion
• 1	Net Income	-6.1% YoY	¥53.5 billion

• Backlog increased by ¥16.1 billion YoY to ¥91.0 billion, due to growth in orders.

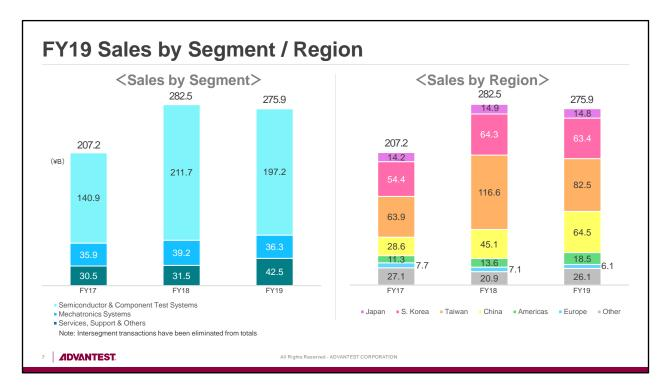
• Advantest's year-end dividend is ¥41, the same amount as the interim dividend, an increase of ¥7 from the forecast announced in January. The annual dividend is ¥82.

• ROE (not shown in the graph) was 24.9%.



O FY2019 Orders by Segment / Region

- Annual orders by business and region.
- Tester orders decreased YoY mainly due to a decline in display-related orders, but stayed at a healthy level.
- In addition, due to growth in system level test, orders overall increased.



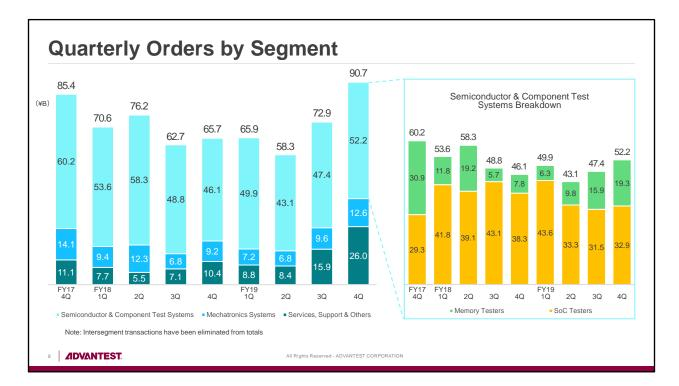
○ FY2019 Sales by Segment / Region

- Annual sales results.
- Our regional mix changed slightly.
- Sales in Taiwan shrank due to softening demand in the display and memory markets. On the other hand, sales continued to grow in China, where the semiconductor industry is ramping up.

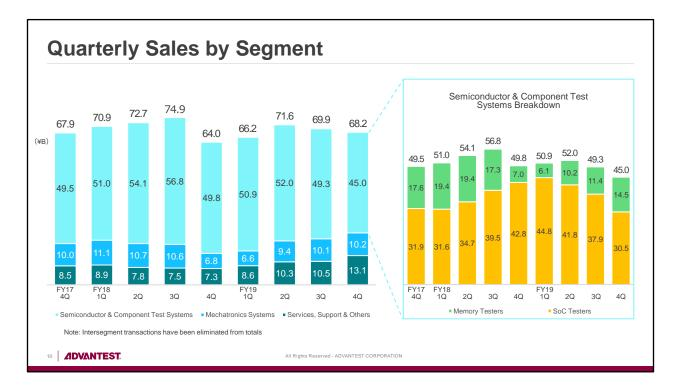
													(¥
			FY	18						FY19			
		1Q	2Q	3Q	4Q	1Q	2Q	3Q	4Q	Qα (Δ)	Q (%)	Υo (Δ)	Y (%)
Orders		70.6	76.2	62.7	65.7	65.9	58.3	72.9	90.7	+17.8	+24.4%	+25.1	+38.2%
Sales		70.9	72.7	74.9	64.0	66.2	71.6	69.9	68.2	-1.7	-2.4%	+4.3	+6.7%
Gross Profit		38.2	38.9	42.5	34.4	39.4	41.0	39.4	36.7	-2.7	-6.8%	+2.3	+6.7%
Gross Margin		53.9%	53.6%	56.8%	53.8%	59.5%	57.3%	56.4%	53.8%	-2.6pts		+0.0pts	
Operating Income		15.8	18.0	20.7	10.2	15.2	17.7	14.2	11.6	-2.7	-18.8%	+1.4	+13.5%
Operating Margin		22.3%	24.7%	27.6%	15.9%	22.9%	24.8%	20.4%	17.0%	-3.4pts		+1.1pts	
Income Before Tax	(16.5	18.6	20.6	10.5	14.9	18.4	14.5	10.8	-3.7	-25.3%	+0.3	+3.1%
Net Income		13.9	16.2	17.9	9.0	12.1	14.7	11.9	14.8	+2.9	+24.1%	+5.9	+65.7%
Net Income Margin		19.6%	22.4%	23.9%	14.0%	18.3%	20.5%	17.1%	21.7%	4.6pts		7.7pts	
IFRS15 Backlog adjustm	ent	-3.0											
Backlog increased due to business transfer and M) &A				+2.4				+4.2				
Backlog		79.5	83.0	70.8	74.9	74.6	61.3	64.3	91.0	+26.7	+41.5%	+16.1	+21.6%
Exchange Rate	US\$	¥108	¥111	¥113	¥111	¥111	¥108	¥108	¥110	¥2 Depre	eciation	¥1 Appre	eciation
Exchange Rate 1	Euro	¥131	¥129	¥130	¥126	¥125	¥121	¥119	¥121	¥2 Depre	eciation	¥5 Appre	eciation

○ FY2019 4Q Summary of Results

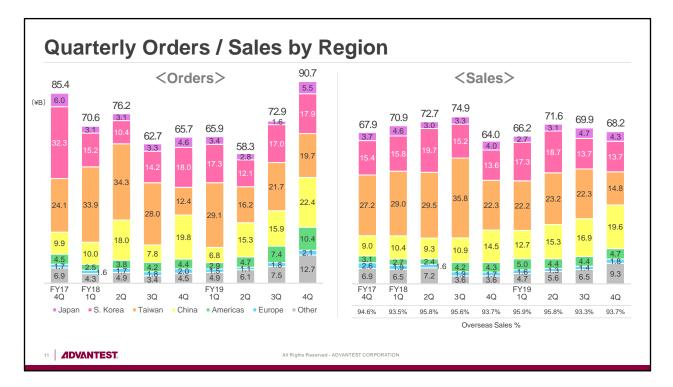
- Three months ago, we expected 4Q orders to be about the same as 3Q, but due ٠ to memory-related and system level test growth, and the addition of Essai, Inc., which Advantest acquired at the end of January, to consolidated results, we achieved record-high quarterly orders.
- · As a result of recording deferred tax assets in anticipation of a tax reduction effect on future tax expenses, net income is higher than income before tax.



- O FY2019 4Q Orders by Segment
- Semiconductor & Component Test Systems
 - ¥52.2 billion +10.1% QoQ
 - SoC tester orders were ¥32.9 billion, flat QoQ. Orders for mobile and HPC (high performance computing) devices were strong.
 - In the memory sector, in addition to solid DRAM-related orders, flash memory investment grew further, resulting in orders of ¥19.3 billion.
- O Mechatronics Systems
 - ¥12.6 billion +31.6% QoQ
 - Correlated with memory tester orders in excess of estimates.
- Services, Support & Others
 - ¥26.0 billion +63.3% QoQ
 - In addition to strong system level test-related orders, maintenance contract orders also grew.



- O FY2019 4Q Sales by Segment
- Semiconductor & Component Test Systems
 - ¥45.0 billion -8.8% QoQ
 - SoC tester sales came in on plan.
 - Memory tester sales exceeded expectations set three months ago due to stronger customer focus on servers.
- O Mechatronics Systems
 - ¥10.2 billion Flat QoQ
- Services, Support & Others
 - In this segment, Essai's business results began to be added to consolidated results in 4Q.
 - Essai's business of high-end IC sockets was strong in HPC-related applications.



O FY2019 4Q Orders / Sales by Region

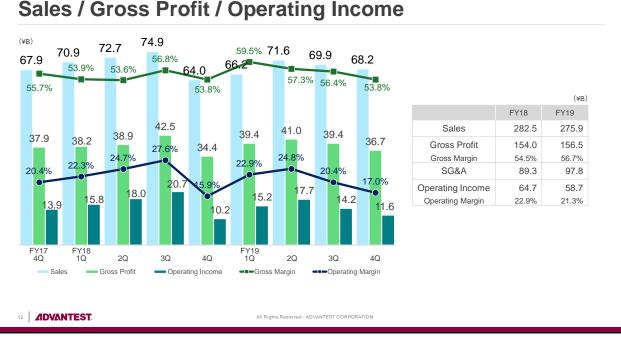
• China became the largest source of both orders and sales.

O FY2019 4Q Orders by Region

- China In addition to continued robust orders from memory customers, mobile-related orders also increased.
- Americas / Other High-end SoC orders increased in the US and Southeast Asia
- Japan Orders for flash memory testers increased.

○ FY2019 4Q Sales by Region

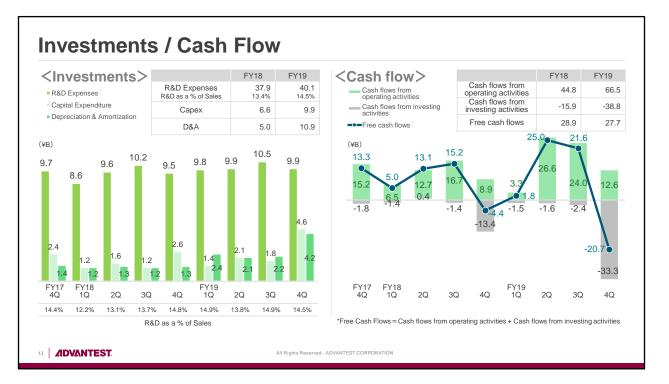
 Taiwan / China Mobile-related sales decreased in Taiwan but increased in China.



Sales / Gross Profit / Operating Income

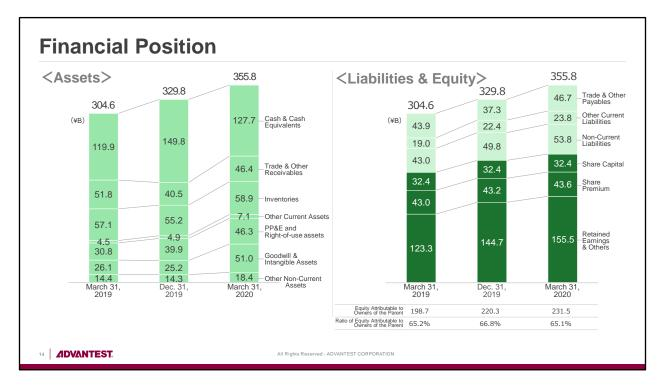
 \bigcirc FY2019 4Q Sales / Gross Profit / Operating Income

- Gross margin 53.8% While the sales of Essai, which we acquired in January, are progressing, we recognized amortization of intangible assets related to orders inherited from the company's prior ownership. Excluding this impact, we were able to maintain gross margin above the 55% mark.
- ¥25.1 billion SG&A
- **Operating income** ¥11.6 billion
- **Operating margin** 17.0%
- \bigcirc FY2019 Full Year Operating Income
 - Operating Income -9.2% YoY ¥58.7 billion ٠
 - SG&A expenses increased due to securing additional human resources for R&D ٠ and support as a foundation for future growth.
 - Note that operating income in FY18 included a one-time profit of approximately ¥3.5 billion due to the sale of fixed assets and the transition of a part of Advantest's pension system to a defined contribution pension plan. On a so-called core operating margin basis, which excludes one-time profits and losses, operating margin would be 21.3% in FY2019, at about the same level as FY2018 when it was 21.6%.



O FY2019 4Q R&D Expenses/Capex/D&A

- R&D Expenses ¥9.9 billion
- R&D to sales ratio 14.5%
- Capex ¥4.6 billion Capital investment aimed at improving R&D and production efficiency was concentrated at the end of the fiscal year.
- Depreciation and Amortization ¥4.2 billion In addition to applying the new IFRS lease accounting standard from FY19, amortization of intangible assets increased due to recent M&A, though this will be a temporary expense.
- O FY2019 4Q Cash Flow
 - Free cash flow -¥20.7 billion
 - Due to the acquisition of Essai, investment cash flow expenditures increased in 4Q and free cash flow became negative.



- O Balance Sheet for Period Ending March 31st, 2020
 - Total Assets ¥355.8 billion
 - Cash & Cash Equivalents ¥127.7 billion ¥7.8 billion up from the end of the previous fiscal year
 - Equity Attributable to Owners of the Parent ¥231.5 billion
 - Ratio of Equity Attributable to Owners of the Parent 65.1% Down 0.1 points from the end of the previous fiscal year
 - The business environment is entering a period of increased uncertainty, but as this balance sheet demonstrates, Advantest continues to maintain financial stability.

FY2020 Outlook & Mid-Term Business Plan Progress Report

Yoshiaki Yoshida Representative Director, President & CEO

All Rights Reserved - ADVANTEST CORPORATION

ADVANTEST

	g-Term Manageme		 Product demand inevitably fluctuates on year, so numerical targets are three-year averages Expand our sales and market share by providing outstanding solutions for the next generation of tes needs 				
– Impro	th areas and strength	sales I% a year by focusing on ening partnerships with $\% \rightarrow CY27$ target: 46%)					
		und our core business area	 Aggressively invest in R&D and M&A for mid-to term sales growth 				
<cost< td=""><td>/ Profit Structure</td><td>></td><td></td><td>-While maintaining a cons</td><td>olidated payout</td><td>ratio of 30</td></cost<>	/ Profit Structure	>		-While maintaining a cons	olidated payout	ratio of 30	
	ncing sales growth wit	Cost structure model		 While maintaining a cons based on our growth inve consider flexibility in our 	Mid-Term	n Plan	
– Balar		Cost structure model @ ¥300B		based on our growth inve consider flexibility in our	Mid-Term (FY18-FY20	n Plan Average)	
– Balar	ncing sales growth wit	Cost structure model		based on our growth inve consider flexibility in our Yearly tester market growth ratio	Mid-Term	n Plan Average) Base	
– Balar s	ales	Cost structure model @ ¥300B ¥300.0B			Mid-Term (FY18-FY20 Conservative	n Plan Average) Base 49	
– Balar s c	iales Cost of Sales	Cost structure model @ ¥300B ¥300.0B 46%		Yearly tester market growth ratio	Mid-Term (FY18-FY20 Conservative 0%	n Plan Average)	
– Balar s c	ales Cost of Sales G&A as % of Sales	Cost structure model		Yearly tester market growth ratio Sales	Mid-Term (FY18-FY20 Conservative 0% ¥230.0B	n Plan Average) Base 49 ¥250.0	

○ Advantest's Management Policy

- First, a look at our mid- to long-term management policy.
- In April 2018, Advantest formulated a 10-year mid- to long-term management policy and a 3-year mid-term management plan, both starting in FY18, which lay out where we want to be in the mid- to long-term and how we should get there. The company is striving as one to achieve the goals of the plan.
- FY20 marks the third and final year of this mid-term management plan.

Mid-Term Management Plan Progress Report										
	FY15-17 Average		rm Plan 0 Average) Base		FY18 Results	FY19 Results	FY18-19 Average			
Sales	¥175.1B	¥230.0B	¥250.0B		¥282.5B	¥275.9B	¥279.2B			
Operating Margin	9%	15%	17%		22.9%	21.3%	22.1%			
ROE	12%	15%	18%		35.3%	24.9%	30.1%			
EPS	¥74	¥135	¥170		¥302	¥270	¥ 286			

• Over the past two years, results have exceeded the targets set for all KPIs under our base scenario, due to the expansion of the tester market and Advantest's market share gains

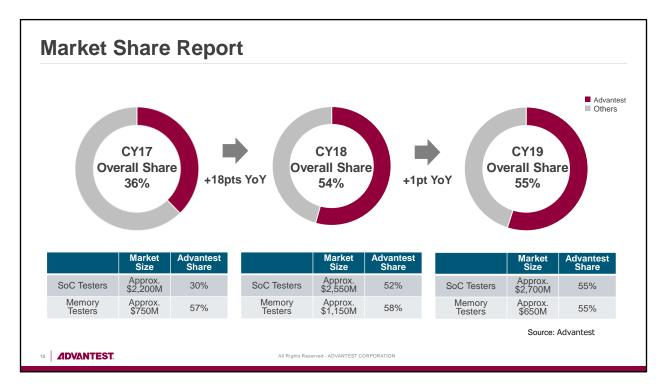
 Although progress has been good so far, initial targets remain unchanged due to considerable uncertainty going forward amidst the COVID-19 pandemic

17 ADVANTEST.

All Rights Reserved - ADVANTEST CORPORATION

O Mid-Term Management Plan: Year 2 Progress Report

- A summary of the progress of our mid-term management plan to date.
- As shown on the right-hand side of the slide, over the past two years, due to the expansion of the tester market and Advantest's market share gains, results have exceeded the target values of all KPIs under our base scenario. These targets were set as high hurdles at the time of formulating the plan. This indicates that we have made good progress in the last two years.
- We would like to raise our goals even higher in FY20, but because it is extremely unclear how deep and lasting an effect the COVID-19 pandemic will have on the global economy, we are keeping the initial target values of our mid-term management plan unchanged, and aiming to meet or exceed those target values.



O Market Share Report

- Our Grand Design and mid-term management plan also set forth the aim of increasing our market share by 1% each year.
- We set an objective of increasing our market share from 36% in CY17 to 46% by CY27.
- In CY19, we were able to increase our share by 1 point, coming after CY18 when our share expanded significantly.
- Amidst growing investment in semiconductor development and volume production for 5G, we have effectively met customer needs for SoC testers, enabling Advantest to further increase our market share. As a general rule, it is a fact that our share fluctuates markedly in step with the investment trends of major customers, but we have made notable gains in the last two years.
- The memory tester market has slowed down, and our customer mix led to deterioration YoY. As a result, our market share in this sector fell in CY19, but Advantest still commands a majority share.
- Although the outlook for CY20 and beyond is uncertain, we expect the highperformance semiconductor tester market for 5G and HPC to continue to grow, based on mid- to long-term technology roadmaps.

Initiatives for Mid- to Long-Term Growth

Important Measures Executed in FY19

- Actively added human resources to strengthen the foundation of our high-end SoC test business, which stands out among our core businesses for high growth expectations
- Promoted strategies for mid- to long-term business growth
- Expanded SoC system level test solution portfolio and developed new customers
- Added high-precision IC sockets / thermal control units to business portfolio in line with future high-end semiconductor test demand growth
- Revised corporate philosophy "The Advantest Way" and issued Integrated Annual Report 2019

Important Measures for FY20

- Continue to invest for long-term growth while flexibly responding to recent changes in our business environment
- While the market trends that will support our mediumto long-term growth, such as semiconductor performance gains and the increasing importance of test, remain unchanged, Advantest will promote measures to deepen engagement with important customers and maintain and expand market share
- Maintain and expand market share in the 5G millimeter-wave range semiconductor and high-end memory sectors
- Strengthen partnerships through comprehensive quality improvement proposals such as factory automation
- Enhance ESG management with climate change response measures

All Rights Reserved - ADVANTEST CORPORATION

O Initiatives for Mid- to Long-Term Growth

- In FY19, the second year of our mid-term plan, we also made efforts targeted at mid- to long-term growth.
- We continued to actively add human resources to strengthen the foundation of our high-end SoC test business, which stands out among our core businesses for high growth expectations. We also worked to further deepen engagement with customers and maintain and expand our market share.
- As part of our mid- to long-term growth strategy, we expanded our SoC systemlevel test business and reinforced our test peripherals business.
- A review of "The Advantest Way" clearly defined our core values and clarified the vectors for Advantest's growth. We believe that The Advantest Way gives our global operations the strength needed to minimize the adverse impact on product installation and customer support from COVID-19-related restrictions on movement.
- Regarding FY20, although at present the outlook is uncertain, feedback from customers supports our confidence in the unchanged market trends driving our mid- to long-term growth, such as semiconductor performance gains and an increased emphasis on the importance of test.
- Not only COVID-19, but other risk factors, such as trade friction and natural disasters, are increasing. In FY20, we will of course respond flexibly to these environmental changes, and also continue to invest in long-term growth.
- We will promote measures to strengthen engagement with important customers and increase market share in sectors such as 5G millimeter-wave range semiconductors and high-end memory, which hold great future promise.

System-Level Test Business Status Report

Advantest's Solutions



 \bigcirc System-Level Test Business Status Report

- Advantest's system-level test business has been touched on many times during this briefing. This is a report on its current status.
- Advantest has combined resources gained through M&A in recent years with basic technologies accumulated organically to provide efficient functional test solutions for modules and systems that incorporate all kinds of memory and SoC semiconductors.
- The concept of system-level test is now attracting attention from semiconductor manufacturers due to improvements in the performance of high-end semiconductors, greater circuit integration, and an increased emphasis on reliability assurance.
- Although similar solutions already exist in-house at customers, and are available from measurement instrument manufacturers, Advantest aims to grow our SLT business by differentiating our portfolio on the basis of our wide-ranging knowhow and superior performance.

Semiconductor Tester Market Trends (Outlook as of April 2020)

CY19 Actual

- -Although the semiconductor market slowed down due to intensifying US-China trade friction, active investment in testers for 5G semiconductors drove growth in the SoC tester market
- The memory tester market also picked up in 2H, supported by a better supply / demand balance in the memory sector and large-scale investment by Chinese companies

CY20 Estimate

- Demand for testers for high-end semiconductors, which are needed for 5G and data centers, is firm, and we expect a certain level of demand to continue through 1H CY20
- -On the other hand, the COVID-19 pandemic has increased uncertainty about future automotive / industrial, display, and mobile-related demand, and we are currently reviewing our market forecast

All Rights Reserved - ADVANTEST CORPORATION

Tester Market Trends

- In previous years we have given our full-year outlook on the tester market, but this time we will describe how it looks to us at present.
- Although the CY19 tester market declined YoY, 5G-related test demand was strong, and test demand for DRAM and NAND flash for data centers regained its growth trajectory.
- We believe that the structural market factors, such as higher semiconductor performance and greater device complexity, which are driving increased demand for testers, remain unchanged. Tester demand related to 5G smartphones and data centers, which require high-end semiconductors, is firm, and we expect it will continue at a certain level through CY20 1H.
- However, the COVID-19 pandemic is increasing uncertainty about future automotive / industrial, display, and mobile-related tester demand, and we are currently reviewing our market forecast for CY20 once again.

Managing the Impact of COVID-19

Major Business Risks

- Interruptions to business / reduced efficiency due to possible infection of employees
- Product / service supply capacity issues caused by long-term restrictions on movement and lockdowns around the world
 - Difficulties in securing manufacturing personnel in-house or at outsourcing partners
 - Decreased ability to provide customer support
 - Procurement difficulties due to global supply chain disruptions
- Decreases in end-product demand due to the rapid deterioration of the world economy and the spread of the impact to the electronics industry as a whole, and a slowdown in the semiconductor and semiconductor manufacturing equipment markets
- Potential mid- to long-term market changes in the postcoronavirus period
 - Structural changes in the semiconductor industry triggered by changes in customer supply chains
 - Changes in Advantest's business environment due to individual and society-wide behavioral shifts

Advantest's Policy

- Prioritize the health of stakeholders by utilizing remote work to reduce the risk of fatalities among customers, suppliers and employees
- Promote reallocation of production to other areas and maintain product supply and support capabilities to reduce the effects of restrictions on movement and urban lockdowns
- Re-examine mid- and long-term BCP to plan for secure materials and parts procurement amidst supply chain disruption risks
- Monitor demand trends by attentively exchanging detailed information with customers
- Mid- to long- term, closely watch changes in customer supply chains and industrial structures

22 **ADVANTEST**,

All Rights Reserved - ADVANTEST CORPORATION

- Managing the Impact of COVID-19
 - An organized view of the risks COVID-19 poses to Advantest's business.
 - First and foremost, there is a risk that Advantest's business may suffer from infections among employees, suppliers, and / or customers.
 - Although different restrictions have been imposed in each country, our production system is severely restricted at the moment due to travel bans and lockdowns. Our support capabilities have also declined due to the inability of our engineers to move freely. Supply chains around the world are also fragmented, and we have begun to encounter procurement problems.
 - Problems on the supply side are leading indicators, but it is clear that the rapid deterioration of the global economy will eventually affect the semiconductor market and the semiconductor manufacturing equipment market. That said, it is still hard to predict how much impact it will have on demand.
 - Regarding Advantest's response to these risks, first, from the perspective of business continuity and employee health, we have implemented bans on business trips since January and have now switched to remote work. This policy will continue for the time being to protect the health of our stakeholders.
 - Regarding the impact of restrictions on movement, some countries are constrained in terms of production, but we do not anticipate that it will be a major obstacle because other countries are compensating for these declines, and because all countries appear to be treating the semiconductor industry as an essential business. Regarding customer support, we do not see major problems occurring, as we have enhanced our local support capabilities.
 - Thus, our largest risk is in the realm of material procurement. Until the March quarter, we were able to avoid major problems, but starting in the current quarter we have encountered problems procuring some parts. These are currently being addressed.
 - Regarding the impact on the demand side, there is no telling how deep and lasting an impact the pandemic will have, leaving us no choice but to monitor the situation carefully and respond flexibly. We are attentively exchanging detailed information with our customers on the situation.
 - In the post-coronavirus period, we believe global supply chains will be reviewed and rebuilt. Aware that the pandemic may change the world in ways which pose both opportunities and threats to the development of our business, Advantest will closely watch the signs of change in parallel with a careful review of our BCP.

			FY19	9		(¥B) FY20
		1Q	2Q	3Q	4Q	1Q Forecast
Orders		65.9	58.3	72.9	90.7	62.0
Sales		66.2	71.6	69.9	68.2	70.0
Operating Incom	е	15.2	17.7	14.2	11.6	13.0
Operating Margin		22.9%	24.8%	20.4%	17.0%	18.6%
Income Before T	ax	15.2	17.7	14.2	10.8	13.0
Net Income		12.1	14.7	11.9	14.8	10.5
Net Income Marg	in	18.3%	20.5%	17.1%	21.7%	15.0%
Backlog increased due business transfer and	e to M&A				+4.2	
Backlog		74.6	61.3	64.3	91.0	83.0
Exchange Rate*	1 US\$	¥111	¥108	¥108	¥110	¥105
Exchange Rale	1 Euro	¥125	¥121	¥119	¥121	¥120

*Forecast of the impact of exchange rate fluctuations on operating income (annual basis): plus 600 million yen for each 1 yen of yen depreciation vs USD, and minus 150 million yen for each 1 yen of yen depreciation vs the euro

23 **ADVANTEST.**

All Rights Reserved - ADVANTEST CORPORATION

• FY2020 1Q Forecast

- So far, no major changes have been seen in semiconductor capital investment trends, but it is not possible to predict at present how the semiconductor and semiconductor manufacturing equipment markets will change in line with future changes in the global economy, making it difficult to forecast Advantest's business results for the full year of FY20.
- Under these circumstances, we are presenting only our 1Q earnings forecast.
- In 1Q, we expect orders of ¥62.0 billion, sales of ¥70.0 billion, operating income of ¥13.0 billion, income before tax of ¥13.0 billion, and net income of ¥10.5 billion. The forecast uses exchange rate assumptions of 1 USD to 105 JPY and 1 euro to 120 JPY.
- Although the impact of the COVID-19 pandemic is factored in as much as possible, we expect the situation will change drastically during the period, so this forecast should be considered for reference only. It may be revised upwards or downwards.
- By segment, SoC and Mechatronics sales are expected to slightly decrease QoQ, while Memory and Services & Support sales are on a growth trajectory.
- As of January, we wanted to aim for a record sales year, but given the uncertainty in the global economy at present, we consider that flexible response to changes in our external environment must be our top priority issue in FY20.

Summary

- The COVID-19 pandemic is causing losses and turmoil in the global economy, but major customers continue to invest
- · As uncertainty grows, it is crucial to flexibly respond to environmental changes
- Mid- to long-term semiconductor evolution trends remain unchanged. Advantest will adhere to our mid- to long-term management policy and continue to invest in future growth
- Test demand for high-end products such as 5G / HPC and memory will continue to grow. We will sustain our lead in these fields and maintain and improve our market share

24 **ADVANTEST.**

All Rights Reserved - ADVANTEST CORPORATION

○ Summary

- The COVID-19 pandemic has raised many concerns, but as 4Q orders show, our major customers, large semiconductor manufacturers, has not changed their stance on continuing investment. We believe that our customers have a strong financial position, and that they will continue to invest to secure their advantages with a view to the post-coronavirus period.
- However, it is clear that the deterioration of the global economy will cause changes in semiconductor-related markets. This fiscal year, we will carefully monitor changes in our business environment and respond flexibly to them.
- Despite these circumstances, we believe that mid- to long-term semiconductor evolution trends remain unchanged, and we will continue to implement our midto long-term management policy by combining organic efforts with resources acquired through M&A.
- Test demand for high-end devices in sectors such as 5G / HPC and memory will continue to grow. We will secure our leading position in these arenas, aiming to maintain and improve our current market share.