

Advantest IR Technical Briefing

Test Needs and Solutions in the Display Driver IC Market

December 21st, 2021

Tsutomu Sugii, Department Manager Hiroshi Kaga, Functional Manager SoC Marketing Department, SoC Marketing and Business Development Division, Sales Group

All Rights Reserved - ADVANTEST CORPORATION

Cautionary Statement with Respect to Forward-Looking Statements

- This presentation contains "forward-looking statements" that are based on Advantest's current expectations, estimates and projections. These statements include, among other things, the discussion of Advantest's business strategy, outlook and expectations as to market and business developments, production and capacity plans. Generally, these forward-looking statements can be identified by the use of forward-looking terminology such as "anticipate," "believe," "estimate," "expect," "intend," "project," "should" and similar expressions. Forward-looking statements are subject to known and unknown risks, uncertainties and other factors that may cause Advantest's actual results, levels of activity, performance or achievements to be materially different from those expressed or implied by such forward-looking statements.

Use of These Materials

- The information contained in this presentation is protected under intellectual property laws, such as copyright law, patent law, trademark law and design law, and other laws and statutes of each country and various treaties. Any use (modification, copying, diversion, etc.) of this information that goes beyond that which is clearly authorized by law and statutes, and is not approved in writing by our company in advance, is forbidden.

✓ Display Driver IC (DDIC) Tester Business Environment

✓ DDIC Test Needs & Solutions



use_y = False
Operation == "MIRROR_Y
Fror_mod.use_x = False
Fror_mod.use_y = True
Fror_mod.use_z = False
Operation == "MIRROR_Z"
Fror_mod.use_x = False
Fror_mod.use_y = False
Fror_mod.use_z = True

election at the end -ad _ob.select= 1 er_ob.select=1 mtext.scene.objects.action

Display Driver IC (DDIC) Tester Business Environment

All Rights Reserved - ADVANTEST CORPORATION



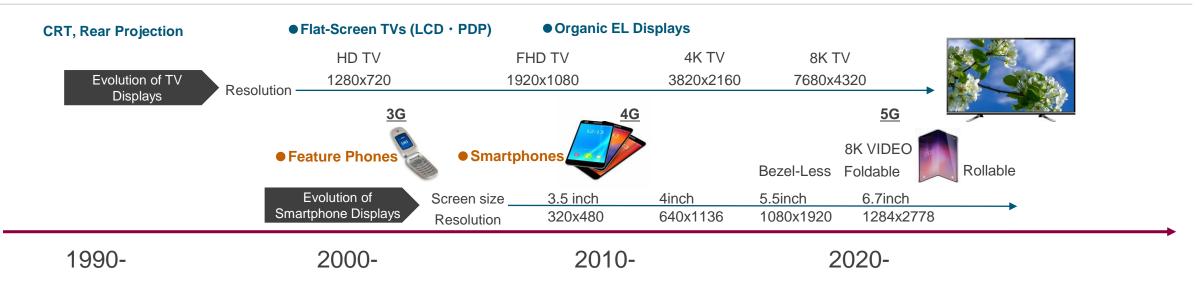
The Evolution of Display Technology & Changes in Our Lifestyles

Liquid crystal panels and organic EL panels (OLED) have made thinner and lighter displays possible. This enables us to easily obtain information anytime, anywhere, and to enjoy beautiful, dynamic images. Displays have become an indispensable part of our business and private lives.



With the evolution of display technology, display applications continue to expand

DDICs Continue to Support the Evolution of Display Technology



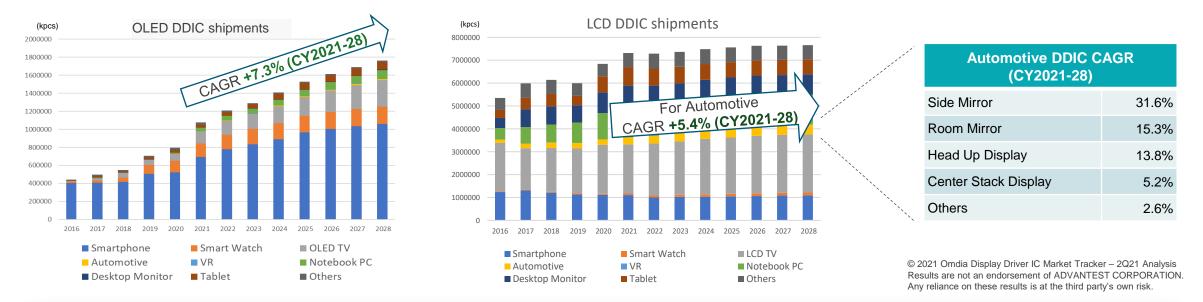
Turning-Points in the DDIC Market

- ✓ In 2000, the advent of flat-screen TVs boosted DDIC demand
- ✓ In 2007, OLED displays began to deliver thinner, lighter screens and higher image quality than LCD displays
- ✓ Smartphone usage exploded around 2010, while new generations of communication standards have accelerated demand
- ✓ Smartphone makers are adopting full-screen (bezel-less) displays for differentiation, boosting demand for in-cell touch sensors
- ✓ TVs have entered the era of high-definition to ultra-high-definition. DDIC count per unit doubled from FHD to 4K, and is still increasing

Higher TV and smartphone functionality is driving DDIC market growth

High Growth Potential Applications in the DDIC Market

- OLED adoption is expanding to meet needs for higher image quality, mainly for smartphones and TVs → DDIC demand growth
- Greater use of automotive displays
 DDIC demand growth
- Expansion of 5G infrastructure raises expectations for explosive growth of the "near eye" display market for metaverse products



Increased adoption of OLED technology leads to increased demand for DDICs. Automotive applications are also expanding, and demand is growing, mainly for LCDs

How Advantest's Strengths Support the DDIC Market

Overwhelming market dominance powered by industry-best technology

- ✓ DDIC tester (semiconductor test equipment) market share >90% (our estimate)
- ✓ Applying our measurement technology, honed by experience in the measurement instruments field, to tester development, we launched our first dedicated DDIC tester in 1990. We have consistently provided unrivaled high-precision solutions to this sector for the last 30 years
- ✓ Industry-leading MTBF (Mean Time Between Failure)

> Industry's No.1 customer base and largest installed base

- Strong relationships with companies across the test supply chain (fabless, foundries, OSAT) spanning Asia (Taiwan, China, South Korea)
- ✓ Number of volume production systems in operation worldwide is industry's greatest

Tester functionality tracks device evolution while maintaining high backwards compatibility

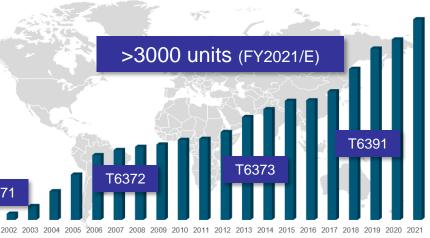
- ✓ Industry-highest number of LCD channels
- Supports the latest smartphone and TV displays with higher speeds and more functions
- Enables effective use of customer assets (test program development environment, device interfaces, etc.)





T73 series (1990~2000)

T63 series (2000~present)



T63 series cumulative shipments

_____uuse_y = False Operation == "MIRROR_Y Fror_mod.use_x = False Fror_mod.use_y = True Fror_mod.use_z = False Operation == "MIRROR_Z" Fror_mod.use_x = False Fror_mod.use_y = False Fror_mod.use_z = True

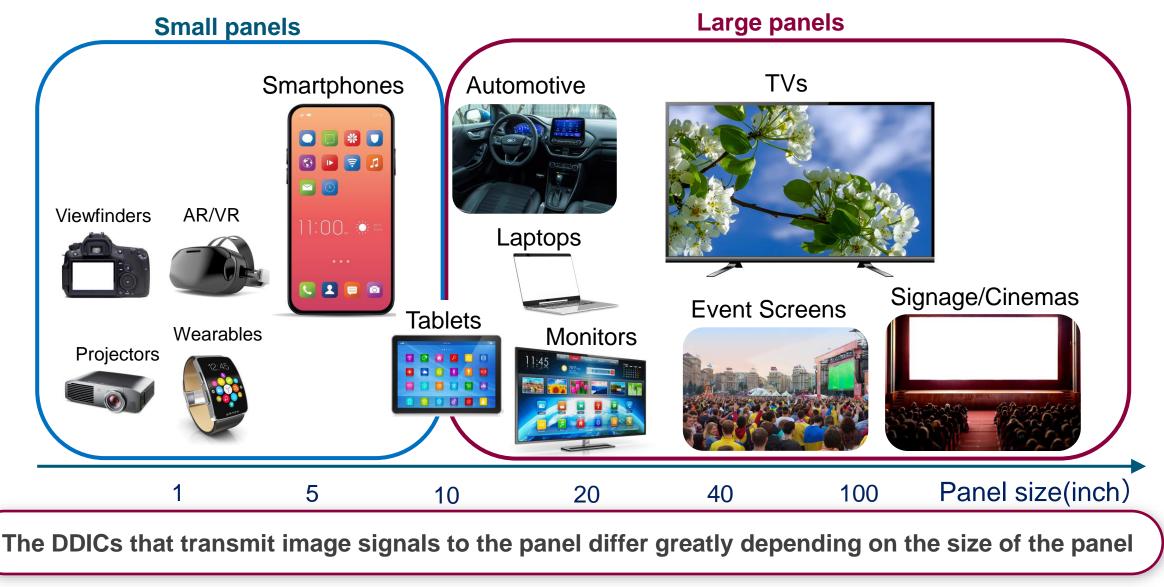
election at the end -add
_ob.select= 1
er_ob.select=1
ntext.scene.objects.acti
Selected" + str(modifie)

DDIC Test Needs & Solutions

All Rights Reserved - ADVANTEST CORPORATION



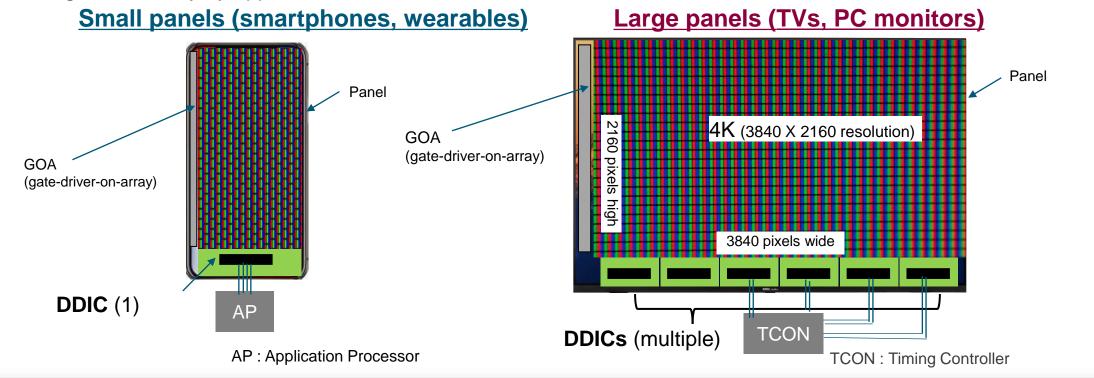
Panel Usage From the DDIC Perspective



ADVANTEST

The Role of DDICs

DDICs receive digital image data from application processors (AP) and timing controllers (TCON), convert them into pixelby-pixel analog signals (gradations), and input them to the panel (screen). The signals are input to all pixels of one horizontal column of the panel simultaneously, and the gate-on-array (GOA) displays the image in full screen by sequentially switching which vertical columns are input. The functions of DDICs, the number of them used per product, and their mounting method vary by application.



Higher DDIC functionality is indispensable to better display image quality

ADVANTEST

Pixel count (resolution)

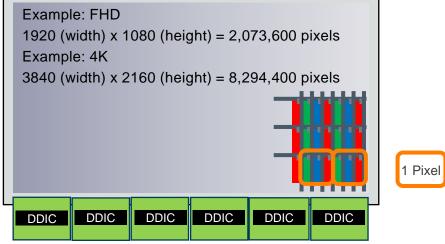
Pixel count indicates the total number of pixels (the smallest units in a graphic display) that make up the screen. A typical pixel consists of three bytes representing the primary colors of light: red (R), green (G), and blue (B).

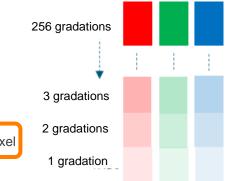
Color (gradations)


The most widely-used (8-bit) RGB components each have 256 possible values, ranging from 0 to 255. Such a pixel can express 256x256x256 = 16,777,216 color gradations.

Refresh rate

Videos are just strings of still images displayed one after the other, like flip books. The more still images per unit time, the smoother the video will look. The number of still images per second is called the refresh rate.



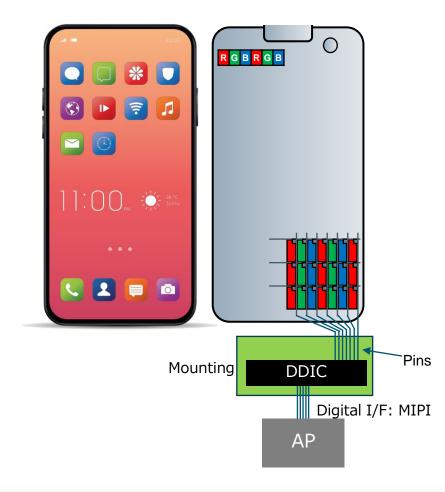




Increasing the resolution, number of gradations, and refresh rate improves image definition and video smoothness

ADVANTEST

Smartphone DDIC Trends

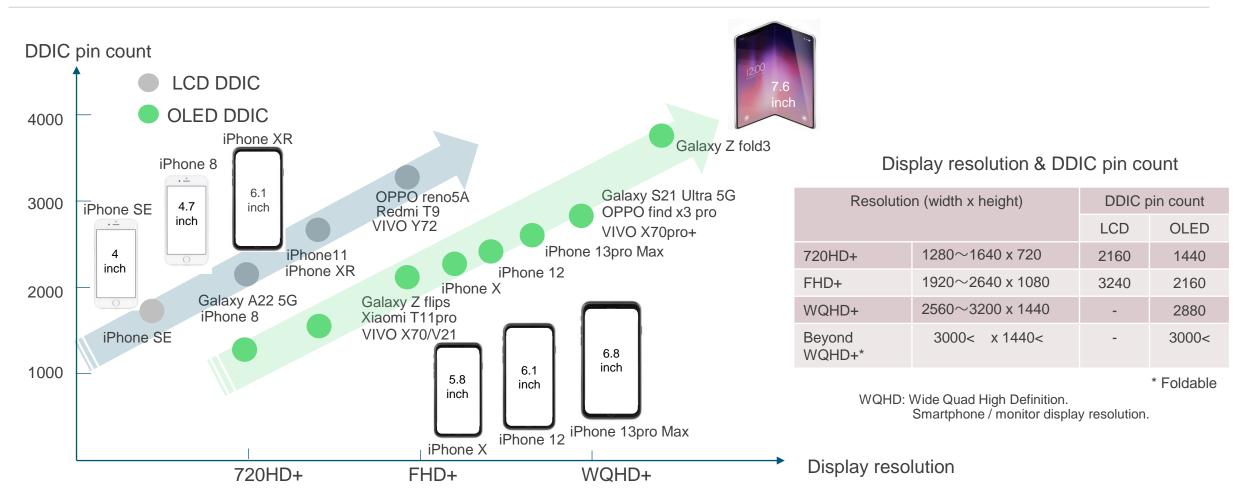


Smartphone DDIC Features		
Number used	1 per smartphone (Foldable phones may use two)	
Pin count	Tends to increase with resolution Generally 2160~2880pin	
Digital I/F	The MIPI specification defines the interface between the application processor (AP) and the display	
Mounting	Chips can be mounted on glass, plastic, film, and other materials (COG/COP/COF)	
Functions	Display driver Image compression data processing Image memory Touch function (TDDI products) OLED-specific functions (uniformity correction, high voltage reference precision, etc.)	

Smartphone DDIC pin counts are increasing to improve resolution and boost multifunctionality, saving power and space. Another new feature is a mounting method that enables bezel-less displays

ADVANTEST

Smartphone DDIC Pin Counts



DDIC pin counts have increased as the resolution of smartphone displays has improved

ADVANTEST

Smartphone DDIC Mounting Methods (COG/COP/COF)

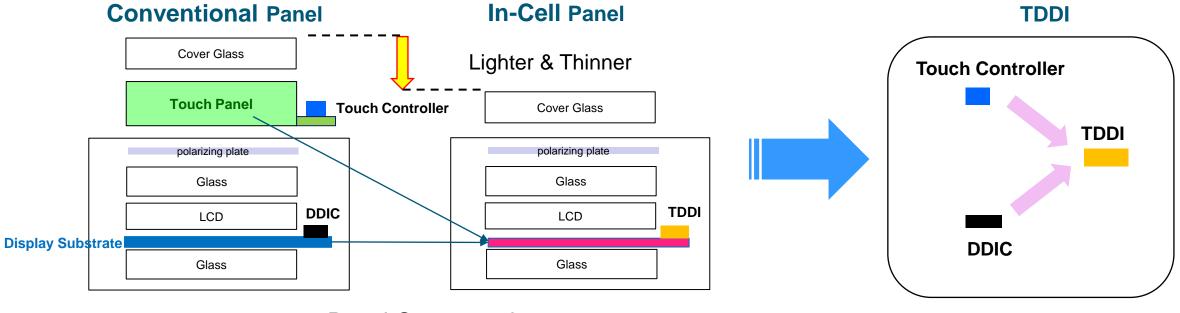


Three types of DDIC mounting methods for smartphones exist (COG / COP / COF), and a final test is added for COF

ADVANTEST

More DDIC Multifunctionality: TDDI (Touch and Display Driver Integration)

In-Cell Panel technology, which combines the touch panel and the display substrate into a single layer, is gaining popularity with makers of smartphones and tablets, as it makes displays lighter and thinner. Thus, more and more products are now equipped with TDDI chips, which integrate DDIC and touch controller functions into a single package.

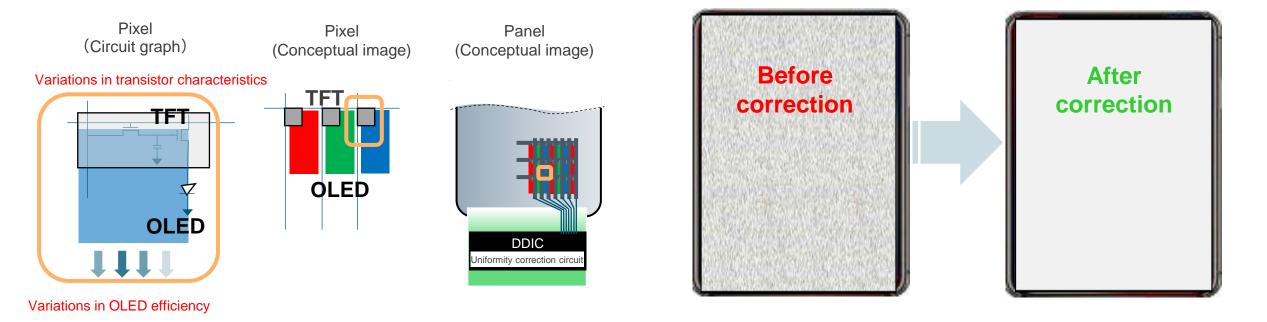


Panel Cross-section

Adoption of TDDI, which integrates touch controller functions into LCD DDICs, is accelerating. Adoption for OLED DDICs, as well, is expected to grow in the future

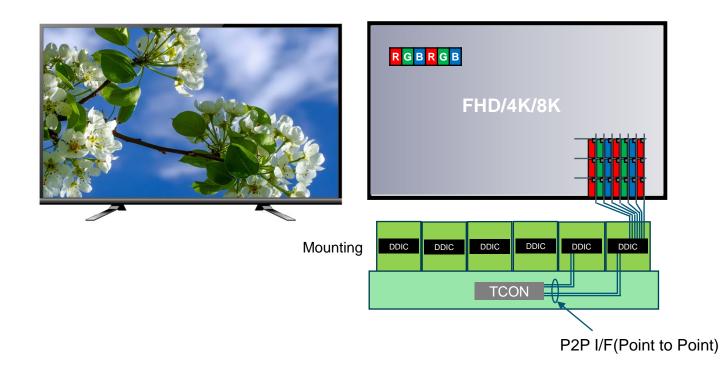
More DDIC Multifunctionality: OLED Display Uniformity Correction

OLED displays sometimes have manufacturing issues with color uniformity: color tones may differ at various points on the screen, due to variation in the characteristics of the transistors built into the substrate and the light emitting efficiency of the OLED elements in each pixel. OLED DDICs can correct this lack of uniformity by minutely adjusting the voltage of the signal input from the DDIC for each pixel.



OLED DDICs have special circuits to enable OLED-specific functions

TV DDIC Trends



TV DDIC FeaturesNumber usedMultiple, depending on the
resolution of the displayPin countGenerally 960pin-1440pinDigital I/FP2P. As display resolution
increases, the speed of
communication between the
TCON and DDIC also increases.MountingCOFFunctionsDisplay driver

OLED life extension

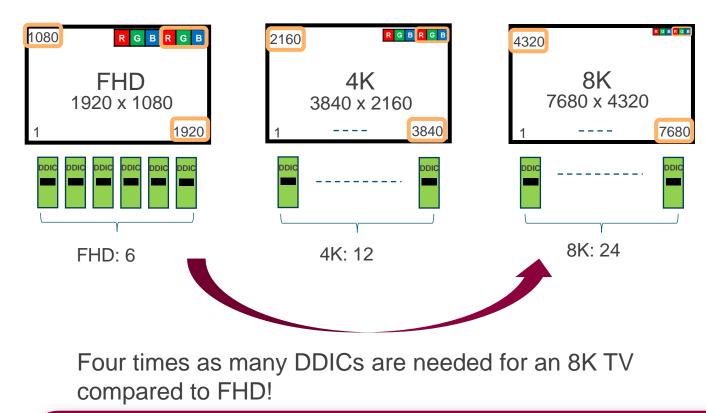
The number of DDICs required per TV is increasing due to higher resolution. Digital I/F speeds are also increasing

ADVANTEST

18

All Rights Reserved - ADVANTEST CORPORATION

How Many DDICs Per TV?



Number of DDICs needed for FHD/4K/8K resolution

Resolution (width x height)		DDICs
		(960 pin)
FHD	1920 x 1080	6
4K	3840 x 2160	12
8K	7680 x 4320	24

960-pin DDICs are standard for TV displays. 1920x3 (RBG) = 5,760 pins needed for FHD resolution, so given that one DDIC has 960 pins, 5,760/960 = 6.

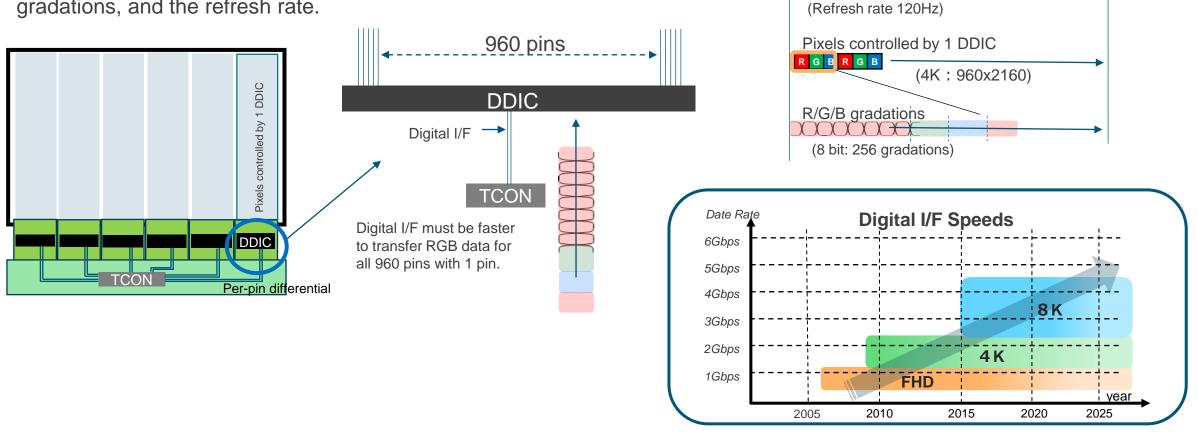
Display resolution is a numerical value that indicates how many dots (pixels) are on the screen, thus it is calculated as "the number of dots horizontally x the number of dots vertically". Full HD (FHD) is 1,920 x 1,080 (2,073,600 pixels), and 4K is 3,840 x 2,160 (8,294,400 pixels). 8K is an order of magnitude higher at 7,680 x 4,320 (33,177,600 pixels).

The number of DDICs used varies depending on resolution. High-resolution displays require more DDICs

ADVANTEST

TV DDIC Digital I/F Speeds Increasing

Digital I/F speed is determined by the number of pixels, the number of gradations, and the refresh rate.



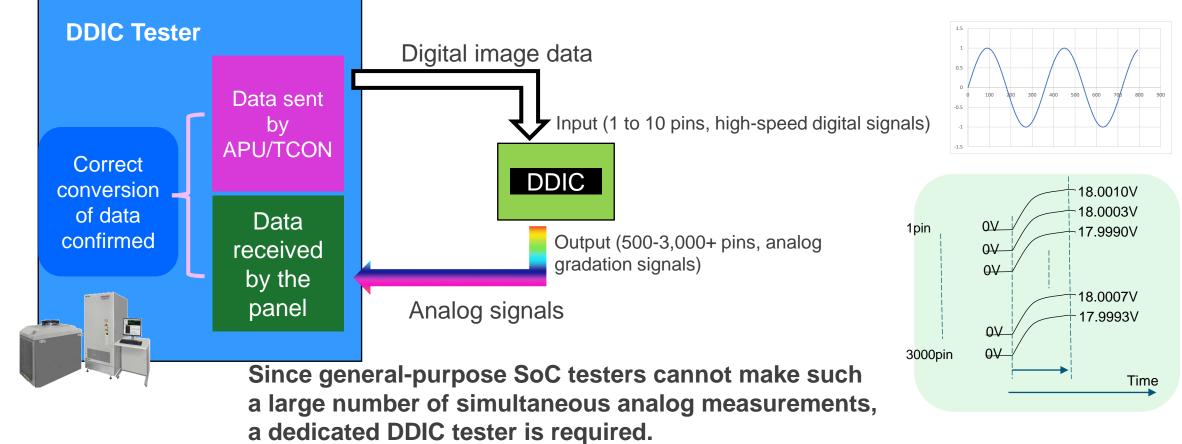
Time to send data for 1 image

8.3ms

I/F speeds are accelerating as display image quality improves

DDIC Test

Confirms that the DDIC is correctly converting digital image data to analog signals for the panel.



A DDIC tester simultaneously measures analog waveforms for more than 3000 pins and determines whether the device under test is operating correctly

ADVANTEST

Advantest DDIC Test Solutions: T6391

> Delivers all the functions needed to address DDIC test challenges

Faster digital IF for higher resolution, higher gradation count, higher refresh rate

High-speed digital IF Supports DDIC pin count growth Equipped with a high-speed IF measurement option By applying our SoC multi-pin contact technology, (6.5 Gbps) that supports test of all high-speed IF we achieved the industry's highest LCD channel count standards for smartphones and TVs of 3,584 pins DDICs for high-resolution smartphones can be tested in one shot Efficient use of customer assets Multi-functionality; e.g. touch controller test Flexible system configuration & compatibility Analog measurement option Equipped with analog measurement option required Test programs and device interfaces for previous for testing touch sensor and fingerprint sensor systems can be used functions • Wafer test and final test are interchangeable, making it easy to respond to fluctuations in COG / COP / COF production volumes

Higher display resolution increases pin counts

ADVANTEST

The DDIC Market So Far & Expansion of the Test Market

More end products every day

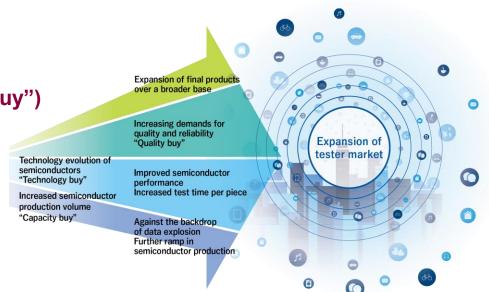
✓ TVs, smartphones, wearables ...

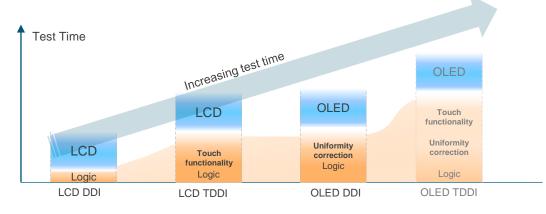
Stronger requirements for product quality and reliability ("Quality buy")

- Due to the widespread adoption of automotive displays, stronger quality assurance guarantees, such as high test coverage, are required
- Increased tester functionality and longer test times due to upgraded DDIC performance ("Technology buy ")
 - Widespread use of OLEDs, higher pin counts, multifunctionality, TDDI, higher speeds
 - Addition of final test demand for COF mounting

✓ Higher semiconductor production volumes ("Capacity buy")

 Increased number of DDICs per TV for high-definition and increased demand for PCs due to work-from-home





Test times are increasing with the shift to TDDI / OLED for smartphones

Unending Display Evolution

