

FY2022 3Q (Three months ended December 31st, 2022) Financial Briefing

January 31st, 2023 Advantest Corporation

All Rights Reserved - ADVANTEST CORPORATION

Accounting Standards

-Our results and outlook, described in this presentation, have been prepared in accordance with IFRS.

Cautionary Statement with Respect to Forward-Looking Statements

- This presentation contains "forward-looking statements" that are based on Advantest's current expectations, estimates and projections. These statements include, among other things, the discussion of Advantest's business strategy, outlook and expectations as to market and business developments, production and capacity plans. Generally, these forward-looking statements can be identified by the use of forward-looking terminology such as "anticipate," "believe," "estimate," "expect," "intend," "project," "should" and similar expressions. Forward-looking statements are subject to known and unknown risks, uncertainties and other factors that may cause Advantest's actual results, levels of activity, performance or achievements to be materially different from those expressed or implied by such forward-looking statements.

Use of These Materials

- The information contained in this presentation is protected under intellectual property laws, such as copyright law, patent law, trademark law and design law, and other laws and statutes of each country and various treaties. Any use (modification, copying, diversion, etc.) of this information that goes beyond that which is clearly authorized by law and statutes, and is not approved in writing by our company in advance, is forbidden.



election at the end -add
_ob.select= 1
er_ob.select=1
ntext.scene.objects.acti
Selected" + str(modifie

Financial Results for FY2022 3Q

Atsushi Fujita Director, Senior Executive Officer, CFO & CCO (Chief Financial Officer & Chief Compliance Officer), Executive Vice President, Corporate Administration Group All Rights Reserved - ADVANTEST CORPORATION

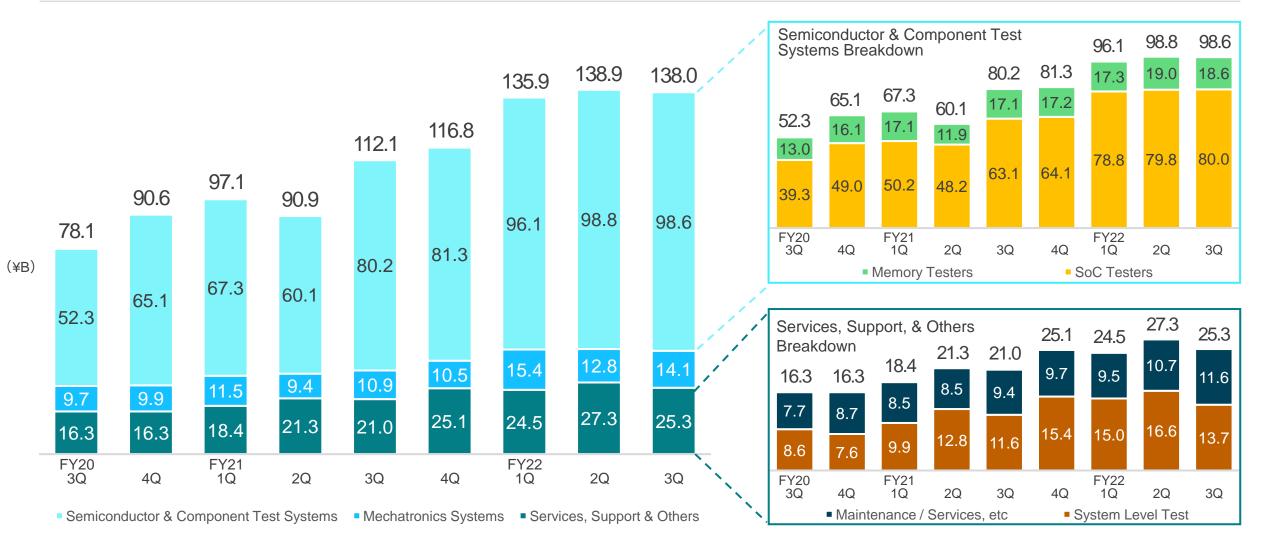


FY22 3Q Summary of Results

		FY21			FY22							
		10	1Q 2Q 3G	3Q	4Q	1Q	2Q	3Q	QoQ		YoY	
		Τœ	20	UQ	TQ	T Q	20		(Δ)	(%)	(Δ)	(%)
Sales		97.1	90.9	112.1	116.8	135.9	138.9	138.0	-0.9	-0.6%	+25.9	+23.1%
Gross Profit		54.7	50.1	64.8	66.3	78.9	79.9	81.6	+1.8	+2.2%	+16.8	+25.8%
Gross Margin		56.4%	55.0%	57.9%	56.7%	58.1%	57.5%	59.1%	+1.6pts		+1.2pts	
Operating Inco	me	26.1	21.4	33.5	33.7	44.8	43.1	41.2	-1.9	-4.4%	+7.7	+22.8%
Operating Marg	gin	26.9%	23.5%	29.9%	28.8%	32.9%	31.1%	29.9%	-1.2pts		0.0pts	
Income Before	Tax	25.7	21.6	34.0	35.0	48.4	46.8	37.7	-9.2	-19.7%	+3.5	+10.4%
Net Income		19.3	15.9	25.7	26.4	36.5	34.7	28.6	-6.0	-17.4%	+3.0	+11.7%
Net Income Mar	rgin	19.9%	17.5%	22.9%	22.6%	26.8%	25.0%	20.8%	-4.2pts		-2.1pts	
Exchange Rate	1 US\$	¥109	¥110	¥112	¥115	¥124	¥135	¥144	¥9 Depr	eciation	¥32 Dep	reciation
	1 Euro	¥131	¥131	¥130	¥130	¥134	¥139	¥144	¥5 Depr	eciation	¥14 Dep	reciation

(¥B)

Quarterly Sales by Segment



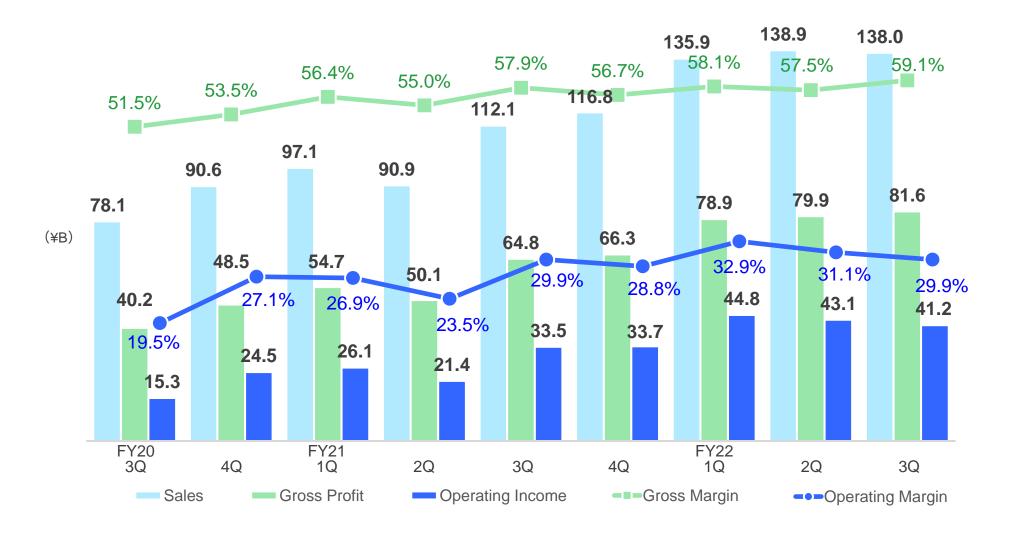
Note: Intersegment transactions have been eliminated from totals

5 **ADVANTEST**,

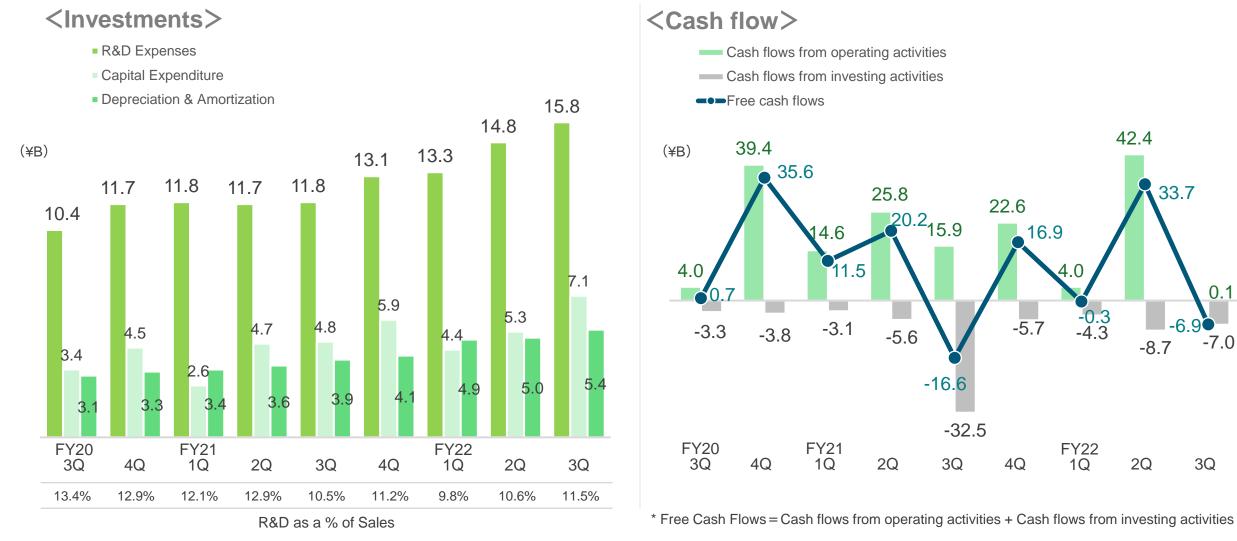
Quarterly Sales by Region

<Sales> 138.9 138.0 135.9 4.2 6.2 3.6 116.8 28.6 112.1 28.6 31.1 4.6 Japan 5.1 97.1 S. Korea 25.9 90.9 90.6 19.7 3.0 Taiwan 3.7 3.7 27.7 40.8 78.1 19.0 49.5 China 3.8 21.3 21.2 (¥B) 37.0 Americas 39.9 20.4 29.6 Europe 24.1 25.3 45.4 34.7 Other 18.3 23.6 29.3 21.6 30.0 22.4 26.5 19.7 9.8 9.7 9.7 6.5 3.3 3.8 5.7 2.7 4.0 4.3 4.1 2.3 4.8 1.5 3.5 3.1 8.3 17.5 15.6 17.1 13.6 1.8 11.2 11.8 8.7 9.1 5.8 FY20 **FY21 FY22** 3Q 4Q 1Q 2Q 3Q 4Q 1Q 2Q 3Q 95.1% 95.9% 97.0% 95.9% 95.4% 96.1% 97.3% 97.0% 95.5% **Overseas Sales %**

Sales / Gross Profit / Operating Income



Investments / Cash Flow



ADVANTEST 8

42.4

22.6

16.9

-5.7

4Q

-0.3 -4.3

FY22

1Q

-8.7

2Q

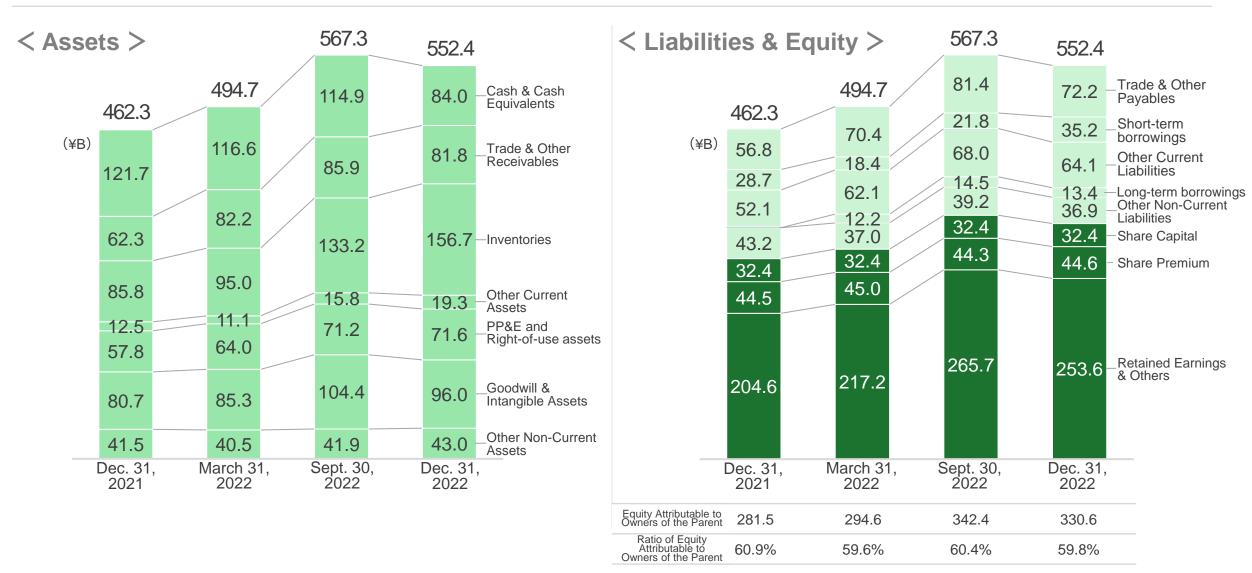
33.7

0.1

-7.0

3Q

Financial Position



FY2022 Outlook

Yoshiaki Yoshida Representative Director, President and Group CEO

All Rights Reserved - ADVANTEST CORPORATION



Business Environment / Semiconductor Tester Market Trends: Jan. 2023 Outlook

< Business Environment : Recessionary Fears Loom>

 Uncertainty about the future of the global economy is increasing due to ongoing inflation, interest rate hikes, and intensifying geopolitical risk factors such as the tightening of U.S. export restrictions on China.

< Semiconductor Market : A Patchy Picture of Sector-Specific Oversupply and Undersupply>

- In CY22, a decline in demand for chips used in cornerstone consumer electronics products spurred suppliers of devices for these applications to adjust their inventories and revise their capital expenditure plans. Overall, semiconductor market demand growth has been gradually decelerating.
- The mosaic of oversupply and undersupply is expected to continue in CY23. We anticipate that the extent of investment plan revisions will vary by application and customer.

< Semiconductor Tester Market : Risk of 2nd Straight YoY Decline in CY23>

 Customers will continue to develop next-generation devices and make strategic investments. Our belief that high-performance semiconductors will drive sufficient increases in test volume to support tester demand remains unchanged. On the other hand, it is possible that demand will decline amidst market uncertainty.

	CY21 Actual	CY22 Actual (Prelim.)	CY23 Estimate
SoC Tester Market	Approx. \$4.3B	Approx. \$3.9B-4.1B (October estimate: approx. \$4.1B - 4.4B)	Approx. \$3.5B - 4.2B
Memory Tester Market	Approx. \$1.3B	Approx. \$1.2B-1.3B (October estimate: approx. \$1.2B - 1.3B)	Approx. \$0.9B - 1.2B

Source: Advantest



FY22 Forecast

	FY21		FY22							
	Results	1Q Results	2Q Results	3Q Results	4Q Forecast	Full-Year Forecast	vs. FY21			
							(Δ)	(%)		
Sales ^{*1}	416.9	135.9	138.9	138.0	137.2	550.0	+133.1	+31.9%		
Operating Income	114.7	44.8	43.1	41.2	40.9	170.0	+55.3	+48.2%		
Operating Margin	27.5%	32.9%	31.1%	29.9%	29.8%	30.9%	+3.4pts			
Income Before Tax	116.3	48.4	46.8	37.7	41.1	174.0	+57.7	+49.6%		
Net Income	87.3	36.5	34.7	28.6	30.2	130.0	+42.7	+48.9%		
Net Income Margin	20.9%	26.8%	25.0%	20.8%	22.0%	23.6%	+2.7pts			
R&D Expenses	48.4	13.3	14.8	15.8	16.1	60.0	+11.6	+24.0%		
CapEx	18.0	4.4	5.3	7.1	5.2	22.0	+4.0	+22.2%		
D&A	15.0	4.9	5.0	5.4	5.7	21.0	+6.0	+40.0%		
Exchange Rate*2 1 US\$	¥112	¥124	¥135	¥144	¥130	¥134	¥22 Depr	eciation		
Exchange Rate 2 1 Euro	¥130	¥134	¥139	¥144	¥140	¥139	¥9 Depr	eciation		

*1: Intersegment transactions have been eliminated from totals

*2: Our latest forecast for the impact of exchange rate fluctuations on FY22 operating income is plus ¥1.3 billion per 1 yen of JPY depreciation vs USD, and minus ¥0.2 billion per 1 yen of JPY depreciation vs Euro



(¥B)

FY22 Outlook by Segment

397.0

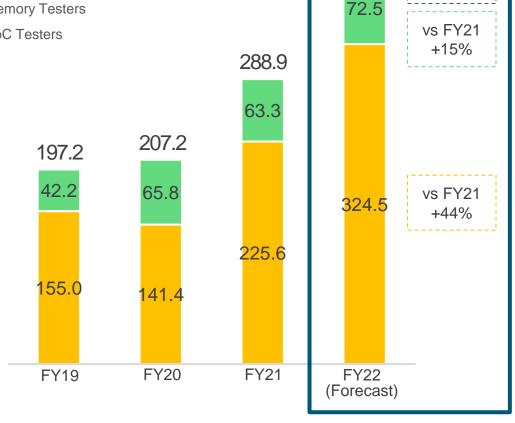
vs FY21

+38%

Semiconductor & Component Test Systems Sales Trends (¥B)

Memory Testers

SoC Testers



Semiconductor & Component Test Systems

< SoC Testers > (+¥4.5B vs Oct. forecast)

- Although we expect the slowdown in smartphones and other consumer electronics to have a prolonged impact on tester demand, this will be offset by high demand from the automotive and industrial sectors.

Applications	FY19	FY20	FY21	FY22*2
Computing / Comms	70%	55%	60%	70%
Automotive / Industrial / Consumer / DDIC*1	30%	45%	40%	30%

Numbers are rounded to the nearest 5%

< Memory Testers > (+¥3.5B vs Oct. forecast)

- We expect softer market conditions to have a certain impact on tester demand, but technology buys, mainly for high-end memory, will continue. Demand trends are estimated to be firm.

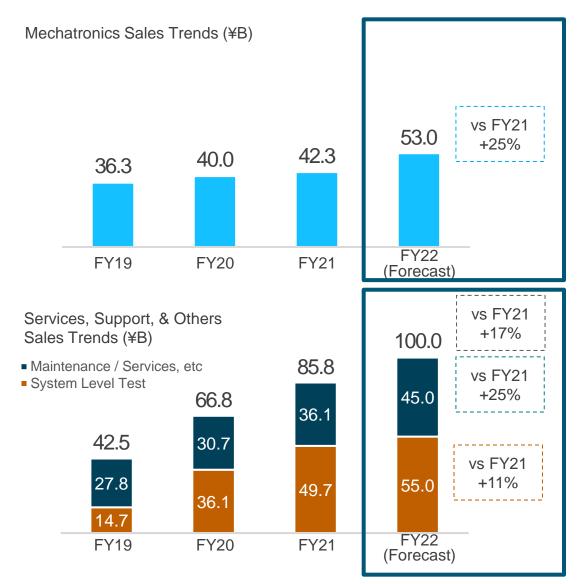
Applications	FY19	FY20	FY21	FY22* ²
DRAM	70%	60%	60%	60%
Non-Volatile Memory	30%	40%	40%	40%

Numbers are rounded to the nearest 5%

13 **ADVANTEST**

*1 DDIC : Display Driver IC *2 FY22 figures are forecasts

FY22 Outlook by Segment



Mechatronics Systems (+¥2.5B vs Oct. forecast)

- We expect strong demand for device interface products in correlation with tester demand.
- In addition to the spread of EUV lithography, increased demand for mature process masks is driving demand for SEM metrology products.

Services, Support, & Others (-¥10.5B vs Oct. forecast)

- Maintenance services are delivering strong sales as Advantest's installed base grows.
- Demand for system-level test is expected to lag behind estimates as some customers revised their investment plans due to softness in the consumer electronics semiconductor market. We have lowered our full-year sales forecast.

Overview



- Advantest's US subsidiary has signed a definitive agreement to acquire Shin Puu Technology Co., Ltd ("Shin Puu").
- Shin Puu, established in 2001, with 264 employees, is an integrated manufacturer of printed circuit boards (PCBs) located in Taoyuan City, Taiwan (R.O.C.).
- The closing of this transaction is tied to regulatory approvals from the government of Taiwan, which we expect to receive by the end of April 2023.

Strategic Significance

- After closing this acquisition, Advantest's PCB manufacturing footprint will be expanded to Taiwan, more than doubling global production capacity for Advantest Group company R&D Altanova's high-performance, high-density PCB test boards, which are used with ATE and SLT systems.
- The acquisition will strengthen our portfolio of turnkey solutions.
- It is part of Advantest's mid/long-term strategy to expand our test and measurement solutions across the continuously evolving semiconductor value chain.



Accelerating Further Growth

 From January, Advantest transitioned to a system with three representative directors: Group CEO, Group COO, Group Co-COO

Name	New Title				
Yoshiaki Yoshida	Representative Director, President & Group CEO				
Douglas Lefever	Representative Director, Corporate Vice President & Group COO				
Koichi Tsukui	Representative Director, Corporate Vice President & Group Co-COO				

- This enables faster responses to changes in our management environment as our business expands
- ✓ It also lays the groundwork for smooth execution of our succession plan

16 **ADVANTEST**,

Summary

- Recession fears, driven by ongoing inflation and rising interest rates, are mounting.
- Adding in growing concerns over geopolitical risks, such as the tightening of U.S. export
 restrictions on China, the outlook for our business environment is becoming more uncertain.
 We will respond swiftly and flexibly by implementing initiatives coping with changes in the
 environment.
- The semiconductor market at present is a mosaic of oversupplied and undersupplied sectors. Tester demand has become more uneven as compared to the recent past.
- We will strive to achieve our full-year forecast by converting our large order backlog into sales.
- We will continue to optimize our management structure for responsiveness in today's ever more complex business environment.
- We are confident in our thesis that the semiconductor market will grow over the mid/long-term. We will continue to make disciplined investments to deliver sustainable growth and earnings.



ESG & External Evaluation

 Advantest Selected for the First Time for DJSI Asia Pacific
 Advantest press release t https://www.advantest.com/paws/2022/20

Advantest press release : https://www.advantest.com/news/2022/20221222.html

 Advantest Honored at Frost & Sullivan Institute's 2022 Enlightened Growth Leadership Awards 2022 Enlightened Growth Leadership Awards virtual awards banquet

(Advantest introduced at 11:55, President Yoshida's speech starts from 13:33) https://www.youtube.com/watch?v=7w2cUq21oQ0

Advantest Wins National Award for Factory Greening from Kanto Bureau of Economy, Trade and Industry Advantest press release : <u>https://www.advantest.com/news/2022/20221209.html</u>

 Advantest plans to hold a sustainability briefing in late March. More information to follow.

Member of Dow Jones Sustainability Indices

Powered by the S&P Global CSA

FROST 🕉 SULLIVAN INSTITUTE



BEST PRACTICES RECOGNITION, 2022









All Rights Reserved - ADVANTEST CORPORATION